

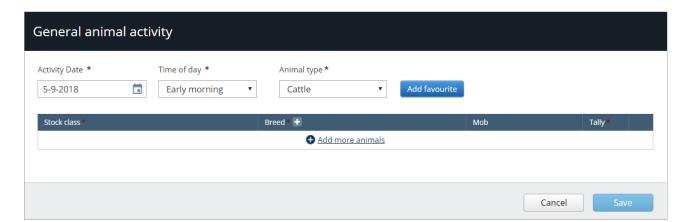
Recording Stock Events

In this video you will learn how to record general animal activities in the Everyday pack. By recording stock activities, you have a permanent record of what has happened to animals on your farm for future reference.

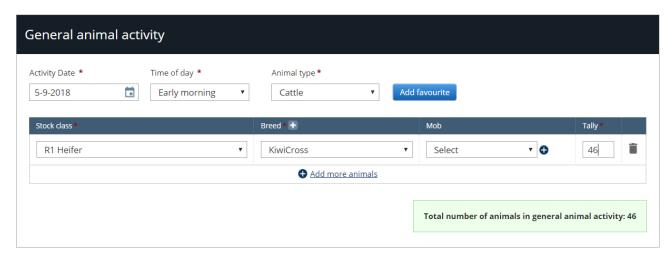
In the Everyday pack you can record stock movements on and off farm, health treatments and grazing events. If you want to record any other activity such as weighing, you can make a diary note using General animal activity.



To record a general animal activity, click **Stock**, **Management**, General animal activity.



Now select the date of the event and the animal type.

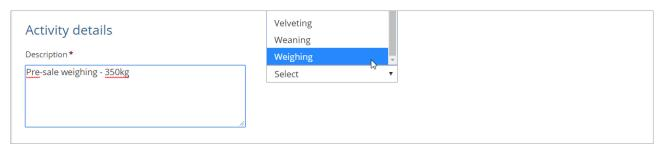


Click **Add more animals** and describe the animals in this stock event.





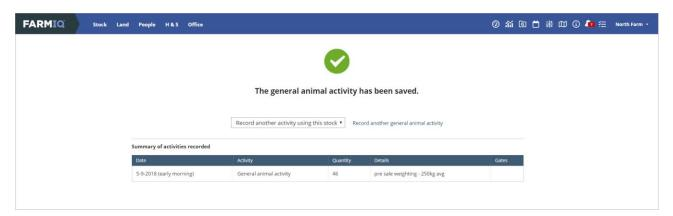
Once you have entered the animal details, enter a description of the activity.



You can select a category for this activity from the dropdown list. Assigning a category will help keep a more detailed record in the diary.



You can add costs and notes if required. Once you are finished, click **Save**.



You have now recorded and saved your general animal activity.

This video has shown you how to record general animal activities in the Everyday pack.



